

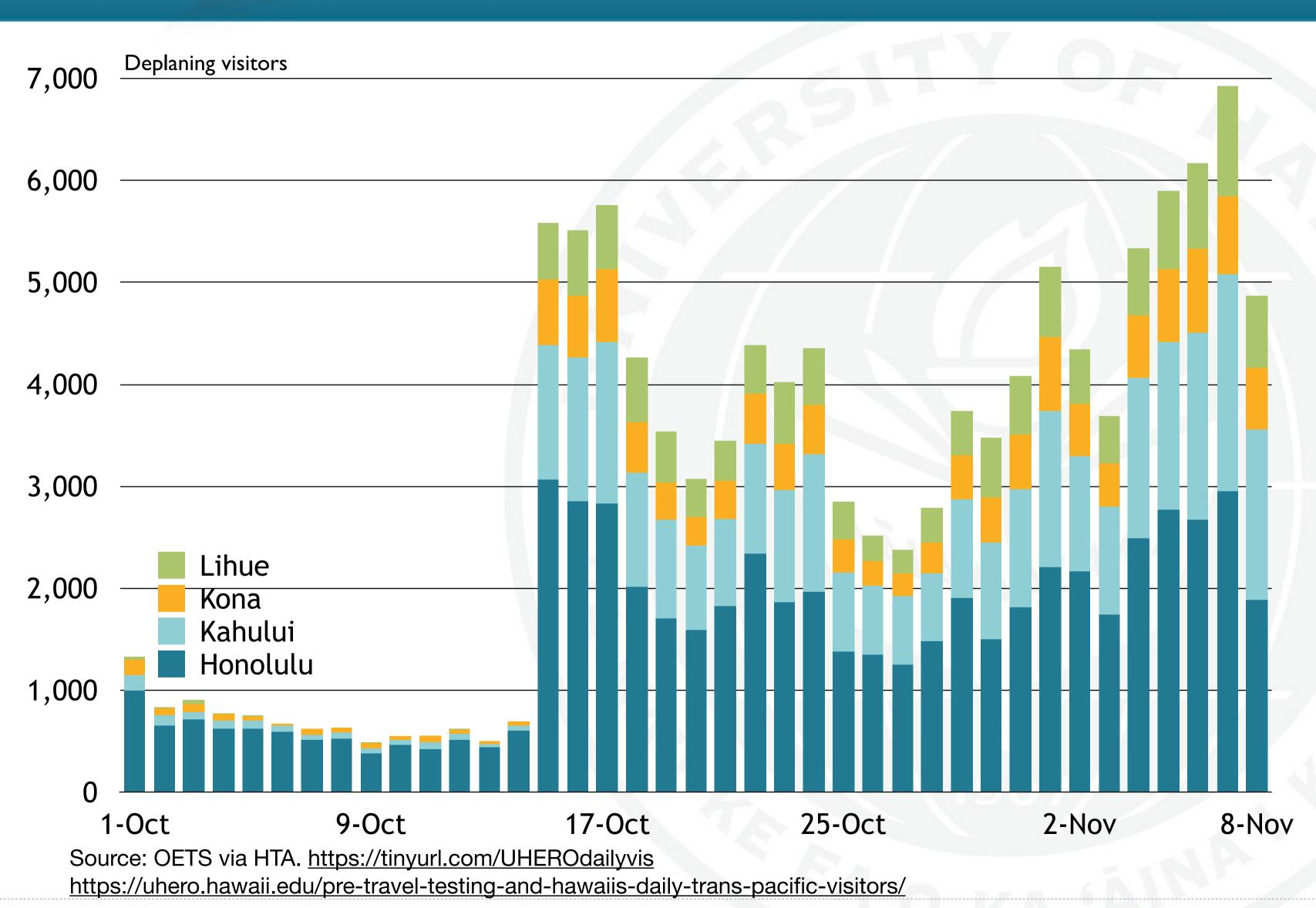


# Hawaii Select Committee Update

Dr. Carl Bonham Executive Director, UHERO

November 9, 2020

### Daily visitors exceed expectations with Safe Travels Hawaii



November 9, 2020

WWW.UHERO.HAWAII.EDU

### Cautiously Optimistic— labor market conditions improving



— UHERO Economic Pulse (Index) (State of Hawaii; Weekly; Not Seasonally Adjusted) (left) — Employment (Thous) (State of Hawaii; Monthly; Seasonally Adjusted) (right)

Source: <u>data.uhero.hawaii.edu</u>

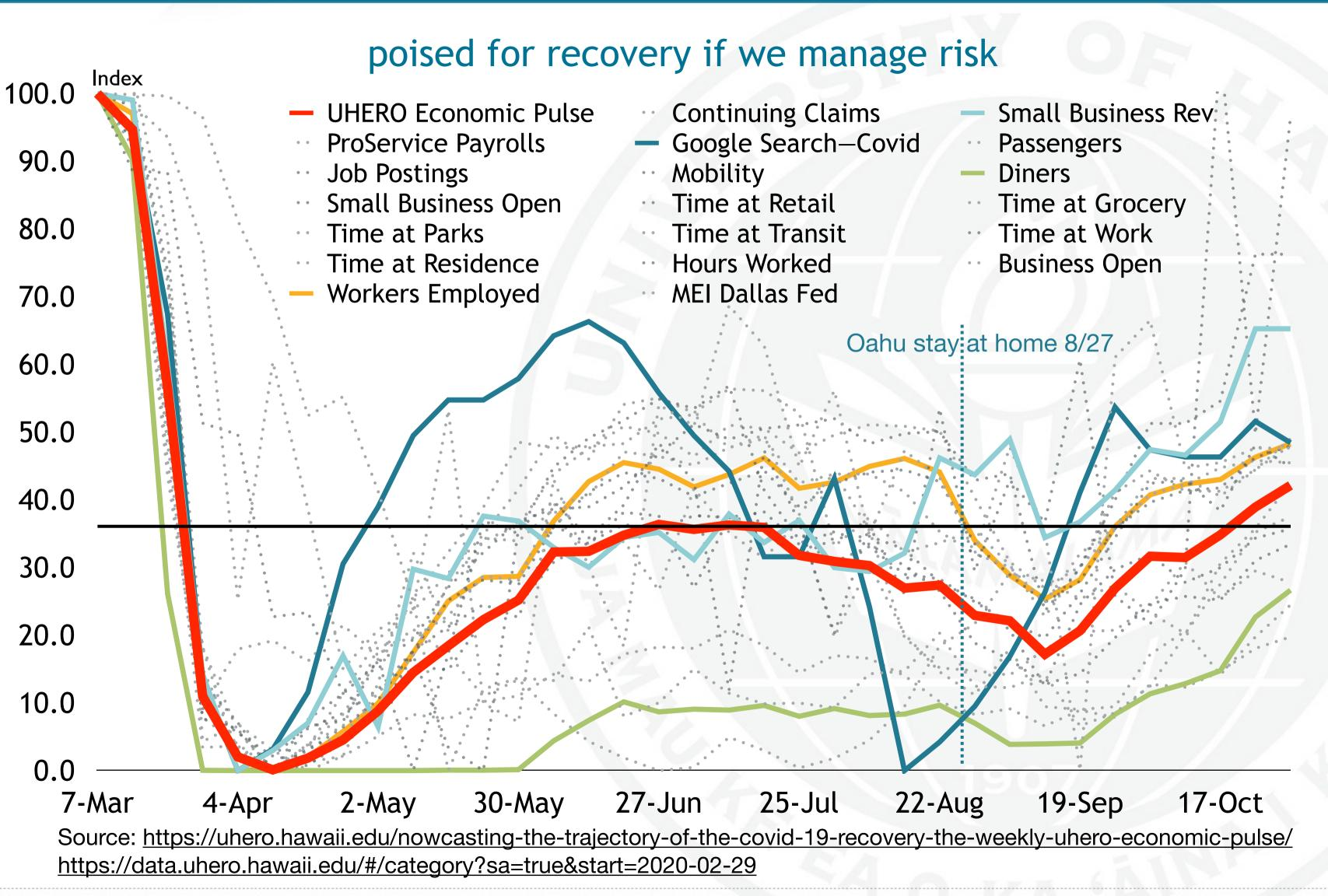
https://tinyurl.com/UHERO-UEPvsEMPL



UHERO Analytics

data.uhero.hawaii.edu

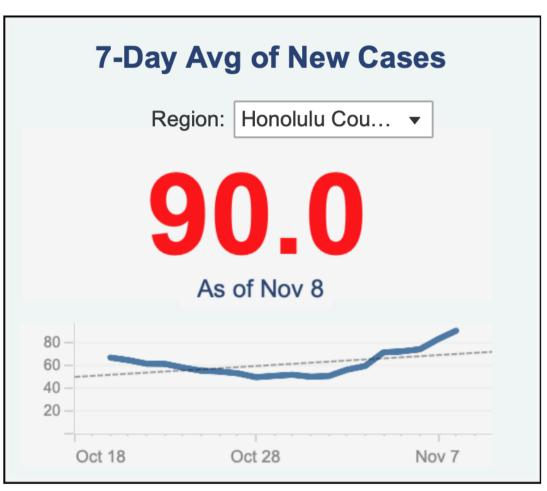
### Economic Pulse points to nascent recovery

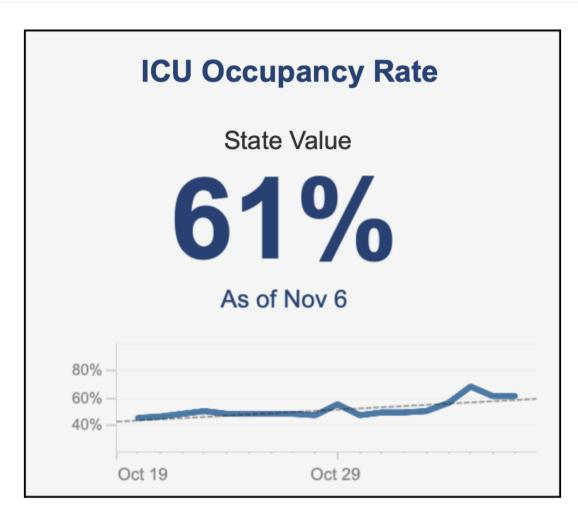


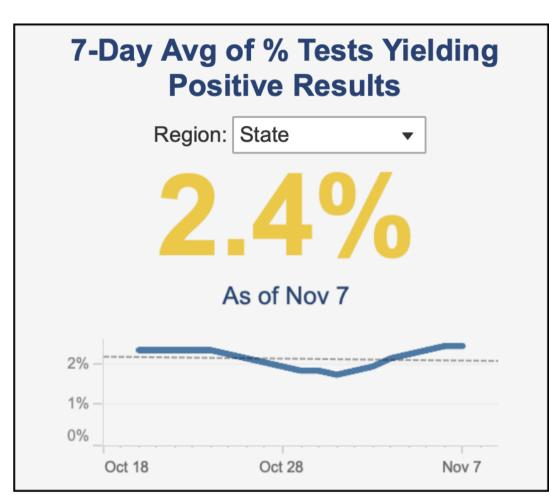


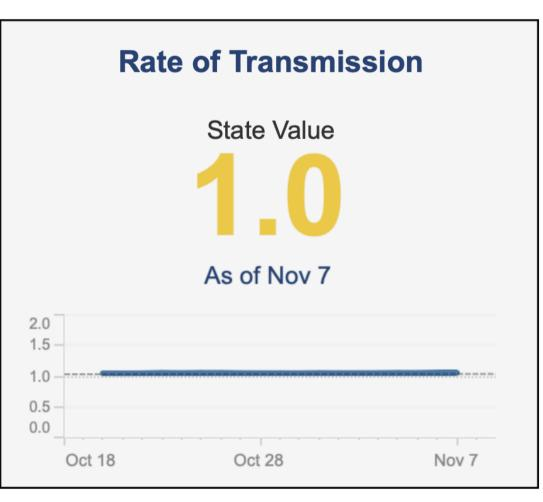
### Honolulu approaching threshold for return to Tier 1

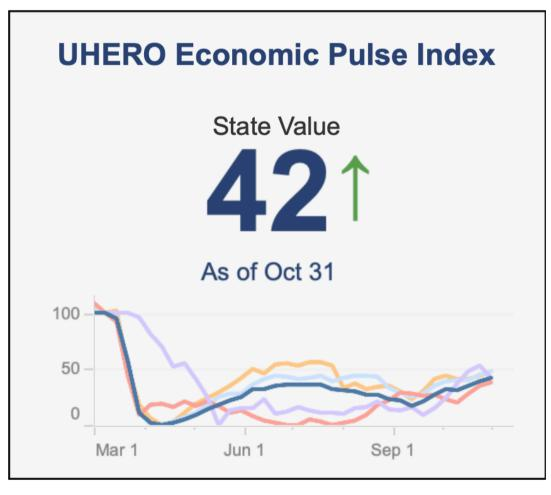
### only two weeks to reverse this trend







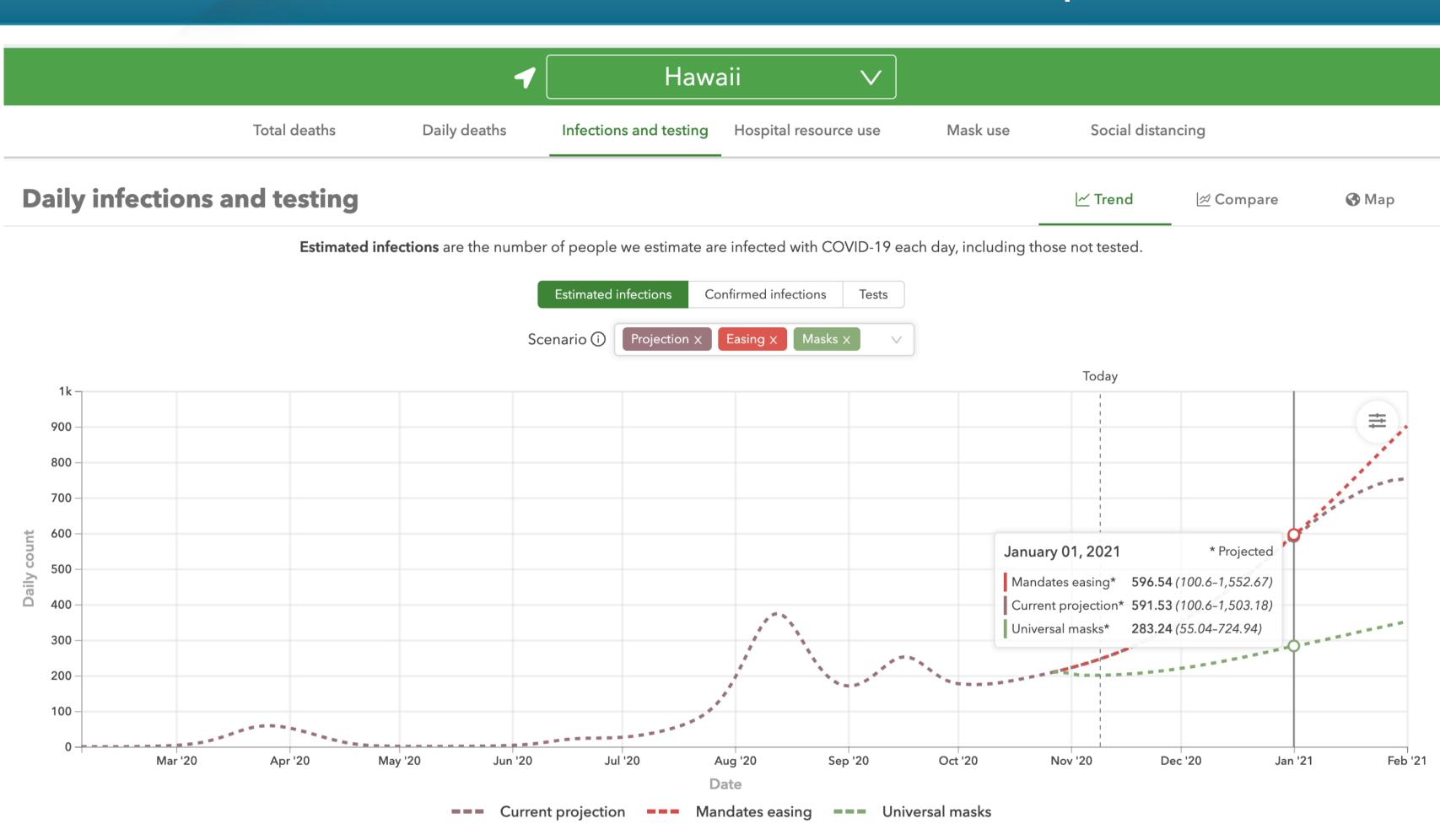






Source: covidpau.org

### With universal masks we can avoid a summer repeat



Source: https://covid19.healthdata.org/united-states-of-america/hawaii?view=mask-use&tab=trend



## Cluster report for past 14 days

State of Hawai'i - Weekly COVID-19 Cluster Report - November 4, 2020

#### **COVID-19 Cluster Tables**

### City & County of Honolulu

**COVID-19 Clusters Under Investigation in Last 14 Days by Exposure Setting** 

November 4, 2020

Exposure Category	Clusters (#)	Cases Associated with Primary Setting (#)	Linked Cases Outside Primary Setting (#)			
Congregate Settings						
<b>Correctional Facilities</b>	1	514	46			
<b>Educational Settings</b>	3	9	1			
Shelters	0	0	0			
Food Service, Production, and Distribution						
Bars & Nightclubs	0	0	0			
Food Suppliers	0	0	0			
Restaurants	3	12	5			
Occupational Settings						
Construction & Industrial	1	2	2			
Other Occupational Settings	0	0	0			
Travel, Lodging, & Tourism	0	0	0			
Social and Recreational Activities						
Social Gatherings	1	7	0			
Places of Worship	0	0	0			
Other						
Other:	0	0	0			



## Cluster report for past 14 days

State of Hawai'i - Weekly COVID-19 Cluster Report - November 4, 2020

#### **Hawai'i County**

#### **COVID-19 Clusters Under Investigation in Last 14 Days by Exposure Setting**

November 4, 2020

Exposure Category	Clusters (#)	Cases Associated with Primary Setting (#)	Linked Cases Outside Primary Setting (#)			
Congregate Settings						
Correctional Facilities	0	0	0			
<b>Educational Settings</b>	1	40	29			
Shelters	0	0	0			
Food Service, Production, and Distribution						
Bars & Nightclubs	0	0	0			
Food Suppliers	0	0	0			
Restaurants	1	15	4			
Occupational Settings						
Construction & Industrial	0	0	0			
Other Occupational Settings	0	0	0			
Travel, Lodging, & Tourism	1	10	0			
Social and Recreational Activities						
Social Gatherings	1	9	0			
Places of Worship	0	0	0			
Other						
Other: Apartment Complexes	2	64	0			



## Cluster report for past 14 days

State of Hawai'i - Weekly COVID-19 Cluster Report - November 4, 2020

#### **Maui County**

#### **COVID-19 Clusters Under Investigation in Last 14 Days by Exposure Setting**

November 4, 2020

Exposure Category	Clusters (#)	Cases Associated with Primary Setting (#)	Linked Cases Outside Primary Setting (#)			
Congregate Settings						
Correctional Facilities	0	0	0			
Educational Settings	0	0	0			
Shelters	0	0	0			
Food Service, Production, and Distribution						
Bars & Nightclubs	0	0	0			
Food Suppliers	0	0	0			
Restaurants	0	0	0			
Occupational Settings						
Construction & Industrial	0	0	0			
Other Occupational Settings	0	0	0			
Travel, Lodging, & Tourism	0	0	0			
Social and Recreational Activities						
Social Gatherings	0	0	0			
Places of Worship	0	0	0			
Other						
Other: Lanai Community Cluster	1	105	0			



INSIGHTS ~

< > =

**FOCUS AREAS** ~

(i)

DATA ~



**NEWS** 

**ABOUT** ~

C

**SUPPORT** ~

Q

